

Easily document all aspects of your residential floor plan and electrical layout

✓ Power & Structured Circuit Design

Add and manage multiple circuits including lighting and power circuits, audio, video, telephone, security and much more.

✓ Smart Block Templates

Insert pre-designed legends, forms, calculation sheets and more that can be inserted into your project and then quickly edited after inserting.

✓ Library of Over 200 Symbols

Select from various categories of over 200 symbols to help you complete your wiring projects.


✓ Import PDF floor plans

Import existing PDF files onto your project background which allows user to easily add electrical over the top of an existing floor plan.

- Inventory, Reports and Estimation

 Attach inventory items to symbols, create reports to display inventory item amounts, cost and labor for estimating and invoicing.
- Export to Popular File Formats

 Export your project to various file types such as PDF, DWG, DXF, JPG and more.



The Residential Wire Pro allows you to design detailed floor plans while giving you a powerful yet easy way to manage and keep track of multiple circuit layouts for all aspects of modern residential wiring. Built into the Residential Wire Pro is an extensive symbol library which provides quick access to predesigned objects that make your designing experience fast and easy.

Quickly layout a floor plan with walls, windows and doors, create graphic objects, add and edit pre designed legends and more. Export finished projects to PDF, DXF, DWG for easy file sharing.

The Residential Wire Pro can help you provide your customers with detailed floor plan, wiring and circuit documentation!

The Residential Wire Pro allows you to provide your customers with detailed circuit prints, documentation and more. Document all residential wiring that you do for your customers. The Wire Pro makes it easy to share your files by allowing you to export your projects to PDF and popular CAD file formats such as DXF, DWG.

The Wire Pro has the tools you need to get professional results!



Create floor plans from scratch using symbols for walls windows and doors which can be locked into place. Keep track of circuits and wires by adding symbols to different layers which can be color coated or have wires hidden for specific printing possibilities. Include documentation such as grounding, detailed circuit information and more directly into your project.

A complete set of drawing tools are also included which allows you to create custom detailed objects to enhance your projects.


Create and Edit Graphic Objects and Smart Blocks

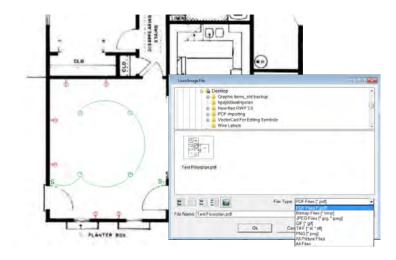
Smart Blocks

Insert pre-designed smart blocks which include legends, panel labels, forms and more. Edit the content and change logos and graphics then re-save as your own design for future use. Easily change text, then scale and fit the smart block on your project.

Graphic Objects

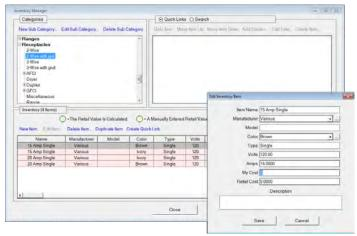
Choose from a library of various graphic objects to use in your project such as compasses, arrows, furniture, landscaping objects and more to help add to your project. You can even create your own by using drawing tools and then saving your object as a graphic object which can be imported to any project.







Manage inventory items in a database and generate reports for bids and invoicing or inventory lists.



Add inventory items to symbols in your project. Manage, create and edit inventory items in the inventory manager, create quick bid reports with custom page headers. Generate itemized or simplified reports that reflect tax and retail cost percentages which provide a variety of options for providing your customers with invoices or bids.